# **DUMPSQARENA**

**ArchiMate 2 Part 1 Examination** 

The Open Group OG0-021

**Version Demo** 

**Total Demo Questions: 10** 

**Total Premium Questions: 80** 

**Buy Premium PDF** 

https://dumpsarena.com

sales@dumpsarena.com

dumpsarena.com

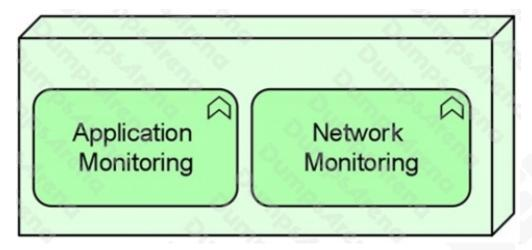


# **Topic Break Down**

Topic	No. of Questions
Topic 1, Volume A	39
Topic 2, Volume B	41
Total	80

## **QUESTION NO: 1**

Consider the following diagram:



Which of the following best describes what this diagram represents?

- A. A node with two system software environments. One performs Application Monitoring, the other Network Monitoring
- B. A node that performs two functions: Application Monitoring and Network Monitoring
- C. A node that processes two types of data, pertaining respectively to Application Monitoring and Network Monitoring
- D. A node with application components. One performs Application Monitoring, the other Network Monitoring

### **ANSWER: B**

## **QUESTION NO: 2**

Consider the following symbol, which represents information about a transformation project at ArchiSurance involving systems and business processes:

Additional reporting requirements in new insurance regulations



Which of the following statements correctly expresses the meaning of the symbol?

- A. The ArchiSurance legal department has determined the impact of the new regulations
- **B.** The project must satisfy requirements for additional reporting
- C. The additional reporting requirements in new insurance regulations are driving change at ArchiSurance
- D. The project's systems must be flexible enough to accommodate any future changes in reporting requirements

ANSWER: C

# **QUESTION NO: 3**

Consider the following diagram:



Which of the following answers best interprets the diagram?

- A. The Claims Entry application service realizes the Take Claim Over Telephone business process
- B. The Claims Entry application service is used by the Take Claim Over Telephone business process
- C. Information flows from the Claims Entry application to the Take Claim Over Telephone business process
- D. The Claims Entry business service is used by the Take Claim Over Telephone team

**ANSWER: B** 



## **QUESTION NO: 4**

Which concept from the Motivation extension is most appropriate to represent any or all of the results of a SWOT (strengths, weaknesses, opportunities, threats) analysis?

- A. Assessment
- B. Driver
- C. Requirement
- D. Goal

## **ANSWER: A**

### **QUESTION NO: 5**

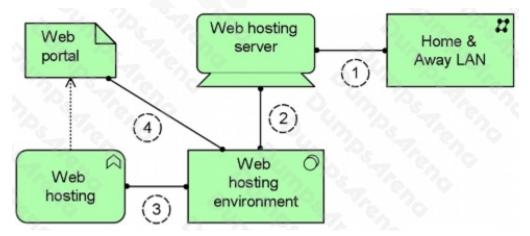
Which of the following best describes how ArchiMate core elements can be related to motivation elements?

- A. Core elements realize requirements and, indirectly, principles and goals
- B. Core elements can be assigned to motivation elements
- C. Core elements influence requirements, constraints, principles and goals
- D. Core elements realize drivers and, indirectly, requirements, constraints, principles and goals

# **ANSWER: A**

# **QUESTION NO: 6**

Consider the following diagram:



Which of the numbered assignment relationships is not allowed according to the ArchiMate metamodel?

A. Number 1

# **DUMPS@ARENA**

- B. Number 2
- C. Number 3
- D. Number 4

## **ANSWER: A**

## **QUESTION NO: 7**

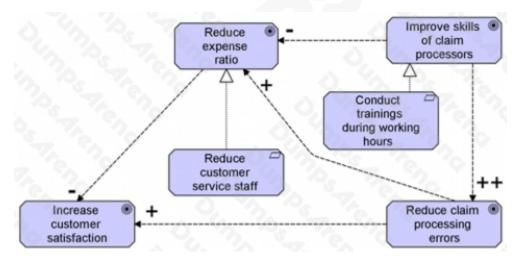
Which of the following answers contains only concepts within the scope of the ArchiMate Implementation and Migration extension?

- A. Work Package, Artifact, Plateau, Driver
- B. Work Package, Deliverable, Plateau, Gap
- C. Project, Work Package, Deliverable, Plateau
- D. Project, Resource, Deliverable, Gap

### **ANSWER: B**

# **QUESTION NO: 8**

The following is an example of an ArchiMate Goal Contribution view:



Which goals negatively influence other goals?

- A. Reduce expense ratio and Improve skills of claim processors
- **B.** Reduce customer service staff and Conduct trainings during working hours
- C. Reduce claim processing errors and Reduce expense ratio

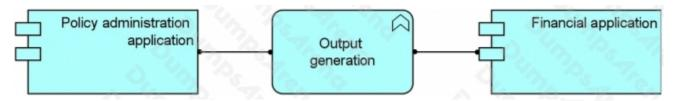
# **DUMPSQARENA**

D. Improve skills of claim processors and Reduce customer service staff

## **ANSWER: A**

### **QUESTION NO: 9**

Consider the following diagram:



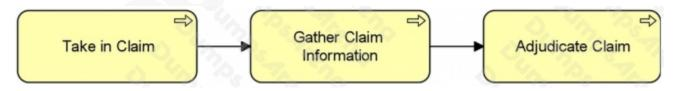
Which of the following statements best interprets this diagram?

- **A.** Output generation is explicitly modelled as the collective behavior of the application components: Policy administration application and Financial application
- **B.** Output generation is an application service that is realized in a joint effort of the Policy administration application and the Financial application
- C. Output generation is behavior that is present in the Policy administration application as well as in the Financial application
- **D.** Output generation represents the application collaboration of the Policy administration application and Financial application

## ANSWER: C

## **QUESTION NO: 10**

Consider the following diagram:



What does the diagram express about the relationship between the three processes?

- **A.** Take in Claim passes information to Gather Claim Information, and Gather Claim Information passes information to Adjudicate Claim
- B. Take in Claim triggers Gather Claim Information, and Gather Claim Information triggers Adjudicate Claim
- C. Take in Claim is used by Gather Claim Information, and Gather Claim Information is used by Adjudicate Claim
- **D.** The three processes may execute in parallel, although they don't have to



ANSWER: B